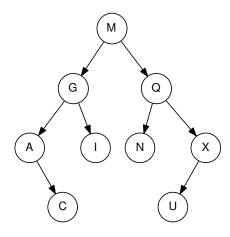
Name (print):	Userid:
---------------	---------

Lab 5 AVL Tree worksheet

Directions: Insert the following elements into the trees shown. Draw the resulting tree.

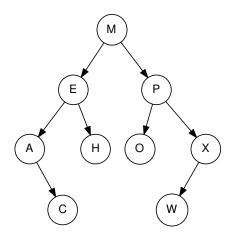
1) Insert F

Tree after insertion:



2) Insert N

Tree after insertion:

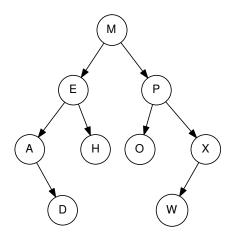


	Do not write in this area
@ @ @ @ @ @ @ @ @ @ @ @ @ @ @ @ @ @ @	Department Course Exam Page Version
000000000000000000000000000000000000000	
000300000000000000000000000000000000000	
@ @ @ @ @ @ @ @ 0 0 0 0 0 0 0 0 0 0 0	
- @ O C O E O O O O O O O O O O O O O O O O	

Lab 5 AVL Tree worksheet, page 2

3) Insert B





4) Insert V

Tree after insertion:

